

Qualitätssicherung. Vom Landwirt bis zur Ladentheke.

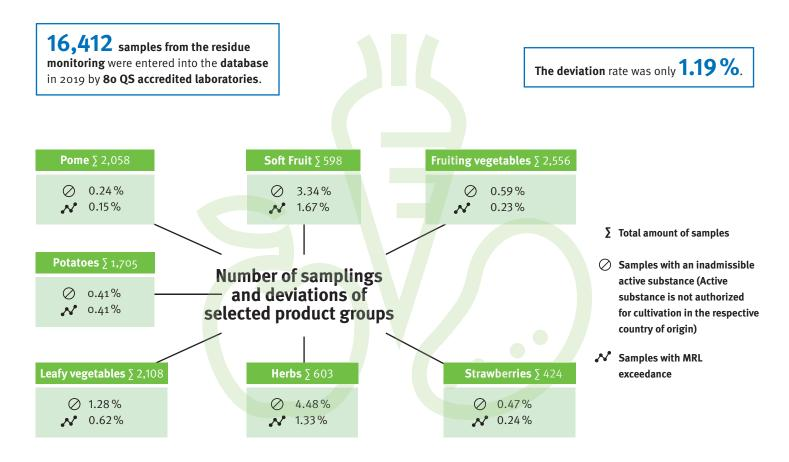
QS. Ih für La


Facts, Figures, Data 2019 Fruit, Vegetables, Potatoes





QS residue monitoring





11,782 QS audits were carried out in 2019 in companies of the fruit and vegetable sector, of which 2.6% have not been passed.

48% of the fruit and vegetable producers who are eligible to deliver into the QS scheme come from neighbouring European countries.

Poland **34**

Audits

	Regular and spot audits		Additional random sample audits		
	Number	No approval	Number	No approval	
Total	11,587	301 (2.6%)	195	5 (2.6%)	
Coordinators	113	2 (1.8%)	-	-	
Producers fruit and vegetables potatoes fruit, vegetables and potatoes	275 143 116 16	9 (3.3%) 6 (4.2%) 3 (2.6%)	39 25 10 4		
Producers QS-GAP fruit and vegetables potatoes fruit, vegetables and potatoes	7,619 4,207 2,415 997	125 (1.6%) 54 (1.3%) 49 (2%) 22 (2.2%)	55 36 8 11	1 (1.8%) - - 1	
Wholesale	928 ª	19 (2%)	43 ^b	1 (2.3%)	
Preparation/Processing	55	5 (9.1%)	-	-	
Food retail	2,597	141 (5.4%)	58	3 (5.2%)	

a) Of which 95 audits were combination meat and FVP wholesale (centralstorage) as well as 85 audits logistics b) Of which 4 audits were combination meat and FVP wholesale (centralstorage)

traly 353 Creece 7

Certification systems

for producers

688 auditors participated in a total of **39 training events** in 2019.

2,010 of the German QS producers who are eligible to deliver into the QS scheme let checked the requirements of the **Regionalfenster e.V.** in the QS audit.

21,471 stores of the food retail offer fruit and vegetables with the QS certification mark.

28 certification bodies are currently approved for fruit, vegetables and potatoes.



QS-GAP **56.9%** GLOBALG.A.P. **22.2%** Vegaplan **11.6%** AMAG.A.P. **4.6%** QS production **4.7%**

Qualität	ssicherun	ig. Vom l	.andwirt	bis zur l	Ladent	heke.

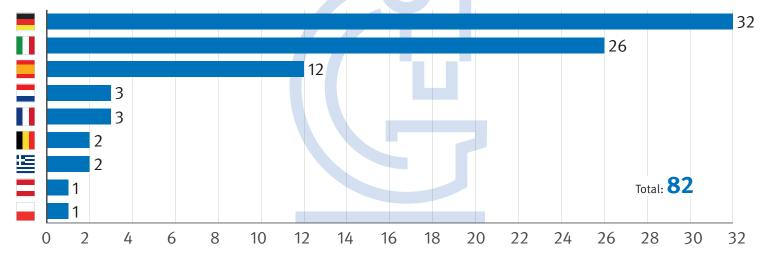


Sanction procedures

	2019 (previous year)	Common causes for sanction procedures	
Total	150 (103)	 Use of non-permitted active substances/plant protection products Exceedance of maximum residue levels 	
Production - Fruit, Vegetables	129 (94) 94 (71)	 Incomplete plant protection recording Insufficient implementation of pest monitoring 	
- Potatoes - Fruit, Vegetables + Potatoes	15 (9) 20 (14)	- Insufficient implementation of residue monitoring	
Agricultural coordinators	2 (1)	 Traceability not ensured Marketing/purchase of non-QS goods as QS goods 	
Wholesale	18 (8)		
Preparation/Processing	1 (0)	 Incomplete verification of the eligibility of delivery of the supplying company 	
Food Retail Meat + Fruit, Vegetables, Potato	es 21 (49)	- Insufficient temperature measurement and monitoring	

Laboratories in the QS scheme

Amount of approved laboratories (Status: April 2020)



You can rely on QS laboratories: Results QS laboratory performance assessment over the last 10 years



