

Short Database
Instructions
Administration
of Corrective Actions





Version: 28.05.2013 Status: • Release





List of contents

1 L	ogin to the database	2
1.1	Forgot your passwort?	2
2 C	Corrective actions	2
2.1	Call up "corrective actions"	2
2.2	Edit corrective actions	
	Call un/edit several corrective actions in one sten	

Explanation of symbols/buttons in the database



New



Refresh



Edit



Save



Close



Delete

Hint: Please note that you should not use the "back"-button of your browser. Please note as well that you should not click any button before a page was fully loaded. The website 's loading status is displayed by your browser.

Please note: If you need a placeholder, please enter a percentage sign (%), i.e. if you need to filter by name, location number etc





Login to the database

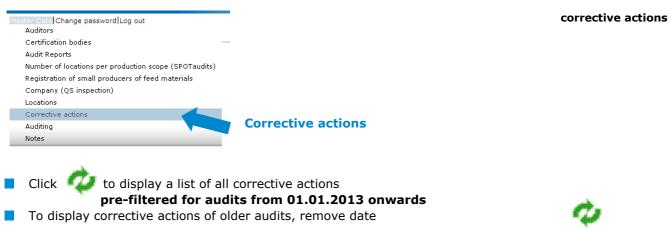
Database http://www.gs-plattform.de/index english.html http://www.qs-Initial registration | Search: Feed Sector | Search: Agriculture / Production | Search: Retail | Search: Wholesale, Slaudghtering / Deboning, Livestock Transport, Processing | Forgot page 1967. plattform.de/index Please enter your user-ID (username) and your password. _english.html User-ID OK Password **Enter user name User name (User-ID)** (User-ID) und **Password** password Enter user name (User-ID) Enter password 1.1 Forgot your passwort? Click forgot password Enter user name (user-ID) click forgot password?

A new password will be sent via email to the email-address that was given for you.

2 Corrective actions

2.1 Call up "corrective actions"

Open menu item "corrective actions"



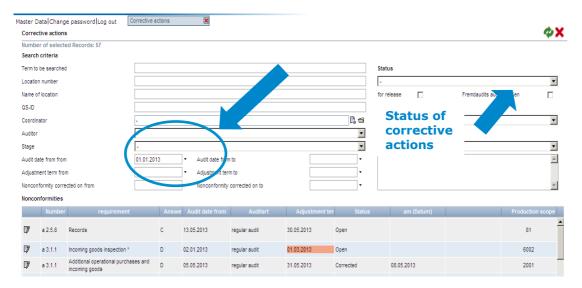
Version: 28.05.2013 Status: • Release

Page 3 of 5










If necessary, narrow search results with filtering options, i.e.:

Filtering options

- Production scopes
- Locations
- Status of corrective action:



You can export and edit data in excel format.

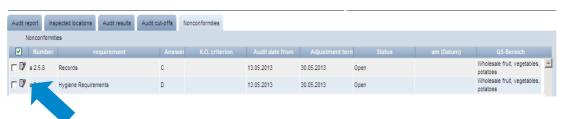
Click Export to export data (excel format)

Export

2.2 Edit corrective actions

Open data record with

Tab "nonconformities"



Open corrective actions with Edit status of corrective action via drop down-list. If necessary, enter date and description of implementation. Jump to next corrective actionwith

Save with



save

open

Version: 28.05.2013 Status: • Release

Page 4 of 5

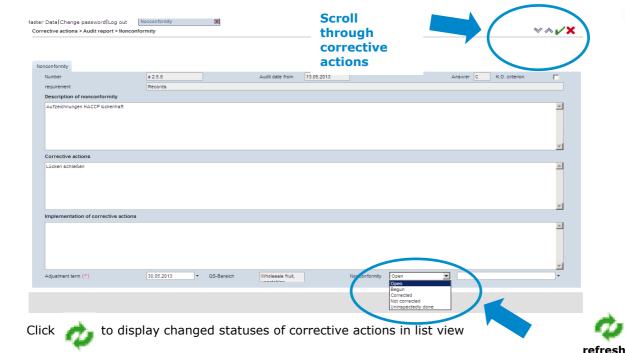


Quality Assurance. From farm to shop.



authorization

required!



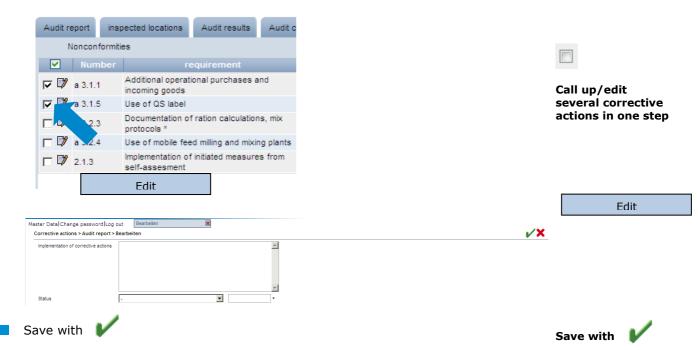
The statuses

- uninspectedly done
- not corrected
- corrected K.O.-nonconformity

are not immediately obvious. In accordance with the four-eye-principle, the authorizing auditor has to check and authorize the changes to the corrective action.

2.2.1 Call up/edit several corrective actions in one step

If necessary, tick boxes to call up/edit several corrective actions in one step (provided that the same implementation, status and date apllies to several corrective actions)



Version: 28.05.2013 Status: • Release Page 5 of 5